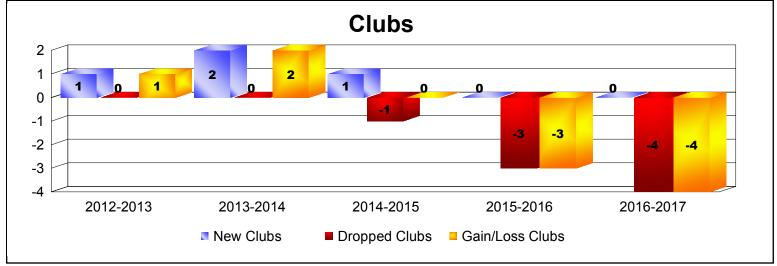
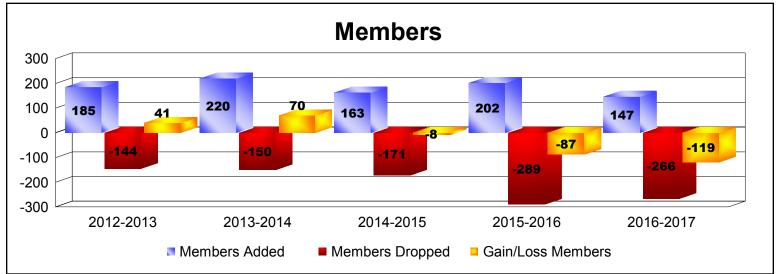
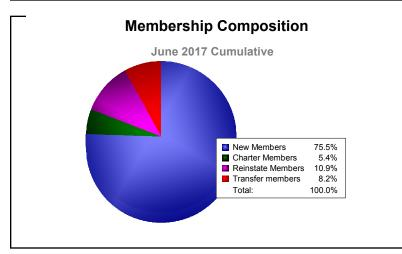
District LA 2

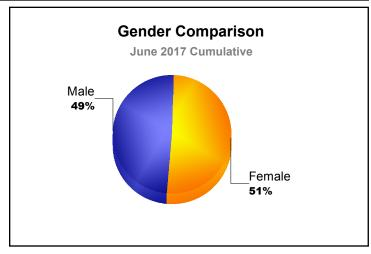
As of June 2017 Cumulative

Year	New Clubs	Dropped Clubs	Gain/ Loss Clubs	New Members	Charter Members	Reinstate Members	Transfer Members	Total Member Added	Total Members Dropped	Gain/ Loss Members
2012-2013	1	0	1	133	22	28	2	185	-144	41
2013-2014	2	0	2	159	57	4	0	220	-150	70
2014-2015	1	-1	0	141	20	1	1	163	-171	-8
2015-2016	0	-3	-3	147	4	51	0	202	-289	-87
2016-2017	0	-4	-4	111	8	16	12	147	-266	-119
Average	1	-2	-1	138	22	20	3	183	-204	-21









MBR0065 Page 1 of 1 7/21/2017 12:49:03PM